

COLORADO POLITICS IN 2018: TRANSITION IN YEAR OF DISRUPTION



Colorado Governor's residence at the Boettcher Mansion


Colorado Counties Inc. Foundation 2018 Summer Conference

Presented by Floyd Ciruli

Director, Crossley Center for Public Opinion Research, Josef Korbel School at University of Denver

Shift in Colorado Government Most Likely Scenarios

All Democrats



Democratic



Republican






Democratic Governor

Democratic Senate Democratic House

Republican Governor Republican Senate

Democratic House



Current




Democratic Governor

Republican Senate Democratic House

Republican GovernorDemocratic Senate

Democratic House





Crowded Governor's Primary – Most Competitive in Two Decades Governing Magazine Lists November Race Competitive

2018 Registration		2010 Primary Turnout	
Unaffiliated	1,193,000	Democrat	340,000
Democrat	1,015,000	Republican	410,000
Republican	1,001,000	Republican (2014)	385,000
Total	3,209,000		

- Primaries in both parties (30%-38%)
- Could spend \$20-\$25 million
- Independents can vote, 2-to-1
 Democratic
- Kennedy/Walker rematch?



Mike Johnston



Cary Kennedy



Donna Lynne



Jared Polis



Greg Lopez



Victor Mitchell



Doug Robinson



Walker Stapleton

Colorado: Moving to the Left or Still in Middle?

Hillary Clinton

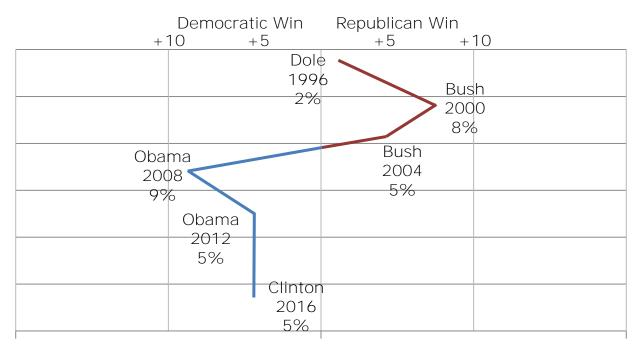


Michael Bennet



John Hickenlooper

Margin of Victory Presidential Elections 1996-2016





Donald Trump



Cory Gardner



Mike Coffman

Short of Big Blue Wave, Very Resilient Incumbents



Rep. Mike Coffman 6th District

Congressional Performance Major Changes: 1982, 1994, 2006 and 2010



Rep. Scott Tipton 3rd District

Date	Speaker	President	Approval	Wins/Losses	Democratic Seats (Need 218)
1982	O'Neill	Reagan	46%	Reps lose 26 seats	269
1994	Gingrich replaces Foley	Clinton	55%	Reps win 54 seats	204
2006	Pelosi replaces Hastert	Bush II	37%	Dems win 30 seats	236
2010	Boehner replaces Pelosi	Obama	48%	Reps win 63 seats	193
2018	Ryan	Trump	43%	Dems need 24 seats	

Ciruli Associates 2017

Lamborn Attracts Primaries, But Divides and Conquers

Congressman Doug Lamborn 5th **Congressional District**

Date	Nomination/Primary	Lamborn
2006	6-way race	27%
2008	3-way race	45%
2010	No primary	
2012	2-way race	62%
2014	No primary	
2016	2-way primary (nearly didn't make convention ballot)	62%
2018	3-way primary (on ballot after court ruling)	DL 37% DG 27% OH 16%





Rep. Doug Lamborn



Darryl Glenn Denver Post file



Owen Hill YouTube grab

Attorney General: Important Job and Competitive Race







Phil Weiser



Joe Salazar

Brauchler (R) – High profile prosecutor

Salazar (D) - Name is a brand. Far left position line up with base

Weiser (D) - The establishment candidate

"The Democrats are dramatically different," said Floyd Ciruli, an independent political analyst in Denver. "A very mainstream, respected attorney-dean in Mr. Weiser versus a sort of insurgent legislator coming from the deep liberal wing of the party in terms of a lot of his positions and a lot of his support. It's sort of the classic choice we are seeing in primaries across the country in the Democratic Party."

He added: "I think it's a competitive race."

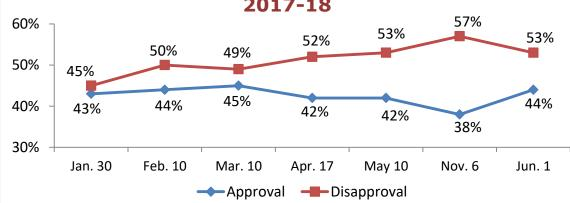
— Denver Post, May 27, 2018, Jesse Paul

National Dashboard: Blue Wave or Just a Ripple?

Metrics

- Trump spread (-9%)
- Days in office 487 plus (1 yr, 130 days)
- Generic congressional D 4%
- DOW YTD down 1%
- Congressional approval 16%
- Direction, right 39%
- House: D 193, R 235; D's need 25
- Senate: D 47, R 51; D's need 2

President Trump's Approval Ratings 2017-18



Source: Real Clear Politics 2017-18 Formatted: Ciruli Associates 2018

188



House Minority Leader Nancy Pelosi

47



Senate Minority Leader Chuck Schumer

247



Speaker Paul Ryan

51

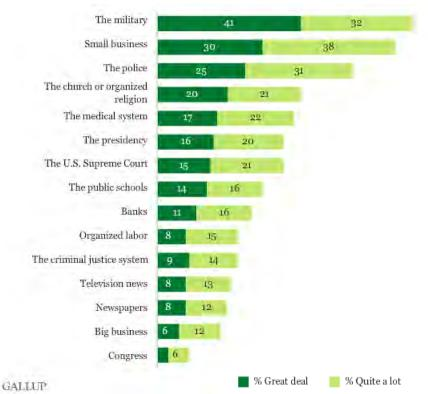


Senator Majority Leader Mitch McConnell

Losing Confidence in Many American Institutions

National Government, Media Low Public Confidence

8



Military, police at top; presidency, courts, schools in middle; Congress, media, big business and labor at bottom

Q: Now I am going to read you a list of institutions in American society. Please tell me how much confidence you, yourself, have in each one -- a great deal, quite a lot, some, or very little? First, ... Next, [RANDOM ORDER]

U.S. Partisanship Gap Highest in History of Polling

Partisan Approval of President

		Approval of President by Own Party	Approval of President by Other Party	Difference
2018	Trump	82%	6%	76%
2010	Obama	81	14	67
2000	Bush	81	23	58
1990	Clinton	80	27	53
1980	Reagan	83	31	52
1970	Carter Nixon	57 75	30 34	27 41
1960	Johnson JFK	76 84	40 49	36 35

Media Watchdog Role Democrat vs. Republican

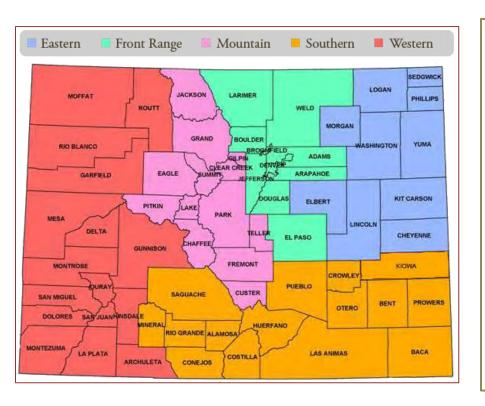
Reagan 6%
Bush II 28%
Trump 47%

Average of term

Source: Pew 2016/ABC News-Washington Post 2018

Format: Ciruli Associates 2018

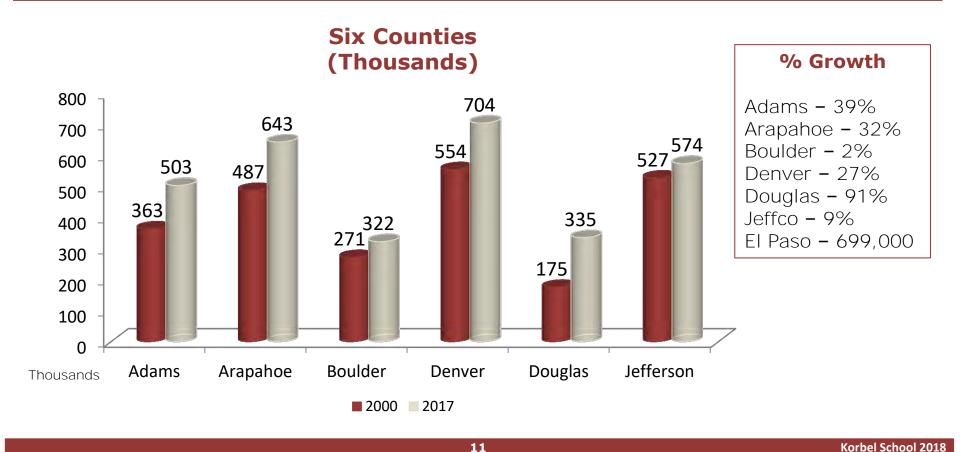
Colorado Narrative: Transition and Challenges



Colorado is in the midst of a rapid, if uneven, expansion. A beautiful and prosperous state that is facing a significant political transition and a host of challenges.

- Record growth (5 to 9 million by 2050), slowing slightly
- New congressional seat
- Strong economy
- 2nd best educated

Denver Regional Population Growth, 2000-2017 704,000 in 17 Years



Korbel School 2018

U.S. Millennials: Size and Ethnicity Largest Cohort, More Liberal

Size of Generations and Ethnicity

		Numbers in Cohort	%	
Generation	Ages	2018	Non-Hispanic White	2050
Millennials	18-35	75 million	56%	79 million
Generation X	36-53	66 million	61	50 million
Baby Boomers	54-72	70 million	72	17 million
Silent	73-94	25 million	79	
Greatest	95 and older	?		

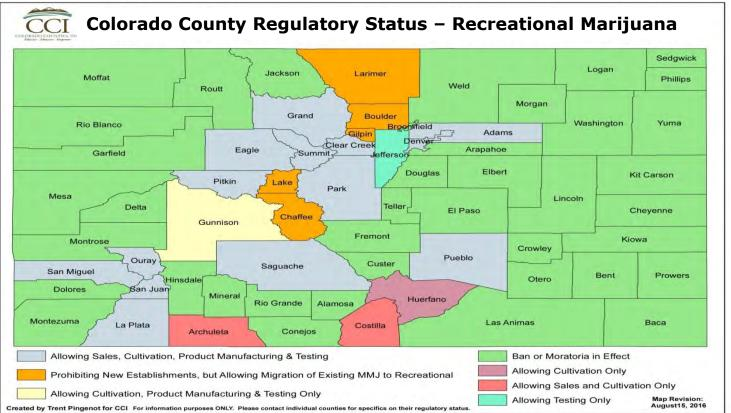
Source: Pew Research 2018 Formatted: Ciruli Associates 2018

Ideology of Generations

				Conservative
	Liberal	Mixed	Conservative	Gap
Millennials (18-35)	57%	31%	12%	-45
Generation X (36-53)	43	34	23	-20
Baby Boomers (54-72)	37	28	32	-5
Silent/Greatest (73 and older)	28	32	39	+11

Source: Pew Research 2017 Formatted: Ciruli Associates 2018

After Legalization: Local Option, Not Uniform or Universal, Conflict is Not Over



Larges	Largest Counties			
Total	4,688,000			
Allow	2,018,000			
Ban	2,670,000			
Ban	57%			
County Totals	45 ban 19 allow 70% ban			

Medical is not recreational and expansion is different than legalization

Priorities for Water Leaders and the Governor Funding, Project Identification, Basin Plans, Permitting

Water Leaders: Top 5 Priority Topics for Colorado's Water Plan

Include a comprehensive discussion on funding for water storage and other water infrastructure	53%
Identify specific water projects that the state can endorse	46
Explain how the state will help implement and fund Basin Implementation Plans	43
Specify how the permitting process for water projects will be streamlined	41
Explain the role of the state in securing a stable water supply	38

Hickenlooper and Ciruli Call for Bipartisan Leadership on Water Solutions



Photo: CWC

Initiatives Back in Season

- Amendment 71, the limitation on initiatives approved in 2016, challenged in court, receives hostile ruling concerning 35 legislative districts
- More than 150 initiatives filed. Mostly statutory (98,492 signatures)
- Land use, reapportionment, gas and oil regulation, and taxes among scores of topics
 - Reapportionment (constitutional)
 - Limit on Local Housing Growth
 - Setback Requirements for Oil and Gas Development
 - Severance Tax on Oil and Gas
 - Taking Property for Public Use
 - > Taxes for schools and transportation
 - Immigration

July 1 – New President of Mexico

López Obrador Will Win and Mexico Will Lose

Mexican Polls

	Candidate	Candidate
Candidate	4-25	5-27
López Obrador, MORENA	47%	52%
Ricardo Anaya, PAN	26	26
Antonio Meade, PRI	18	19

Ciruli Associates 2018

Andrés Manuel López Obrador

Enrique Peña Nieto

"Tropical Messiah," "Mexican Chavez," WSJ

- Left-wing populist
- Gridlock
- Extra legal action
- Not free market
- Nationalist/isolationist, non-democratic
- **Issues are:** Corruption, violence, slow economy

"Maybe he will do something"

Recent Mexican Presidential Elections

2012	Nieto	PRI	38%	
	Obrador	PRD	32	
2006	Calderón	PAN	36%	
	Obrador	PRD	35	
2000	Fox	PAN	43%	Mayor DF
	Labastida	PRI	36	J

Ciruli Associates 2018

Korbel School 2018

History of Colorado Politics: 1972, 2002, 2008, 2016

Colorado Politics in the 1970s

1972	Olympic bid defeated 61%
1972	Wayne Aspinall, Mr. Chairman, defeated
1972	Pat Schroeder goes to Congress
1974	Nixon resigns (August)
1974	Dick Lamm, Gary Hart, Tim Wirth, Sam Brown elected
1974	Democrats take State House, lose it in 1976



Govs. (L to R) Dick Lamm, Bill Ritter, John Hickenlooper, Bill Owens and Roy Romer at a fundraiser at the **governor's** mansion on Nov. 20 | Bernard Grant/The Colorado Statesman

Colorado Politics in the 2000s

Offices	All Republican 2002	All Democrat 2008	Divided 2016	New 2018
Governor	Owens R	Ritter D	Hickenlooper D	?
U.S. Senate	Campbell R	Salazar D	Bennet D	Bennet D
U.S. Senate	Allard R	Udall D	Gardner R	Gardner R
Congress	5R, 2D	2R, 5D	4R, 3D	?
Colorado House	37R, 28D	27R, 37D	29R, 36D	?
Colorado Senate	18R, 17D	14R, 21D	1 seat R	?
President	Bush 8% (2000) Bush 5% (2004)	Obama 9%	Clinton 5%	Clinton 5%



Associates of Martin Luther King Jr. point toward the sound where the gunfire originated moments after his assassination at the Lorraine Motel in Memphis, Tenn., April 4, 1968 | Joseph Louw/The LIFE Images Collection via Getty



Robert F. Kennedy in Los Angeles, June 5, 1968 | Politico

COLORADO POLITICS IN 2018: TRANSITION IN YEAR OF DISRUPTION



Young demonstrators hold signs during a "lie-in" demonstration supporting gun control reform in Washington, D.C. in response to mass shooting in Parkland, Florida | Zach Gibson/Getty Images

Questions and Discussion



A caravan of Central American asylumseekers who traveled through Mexico to the border with San Diego face possible separation from their children and detention for many months, April 29, 2018 | Hans-Maximo Musielik/AP